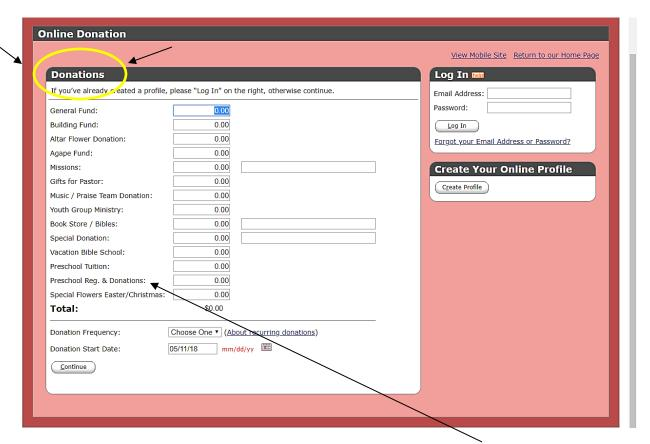
How To Use VANCO Scan QR code to begin

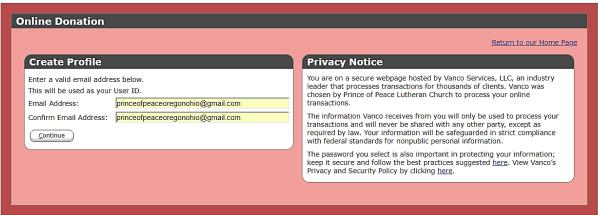


Step 1 Donations



Make sure you already paid for the Pre-Registration Fee

Step 2 Create a Profile



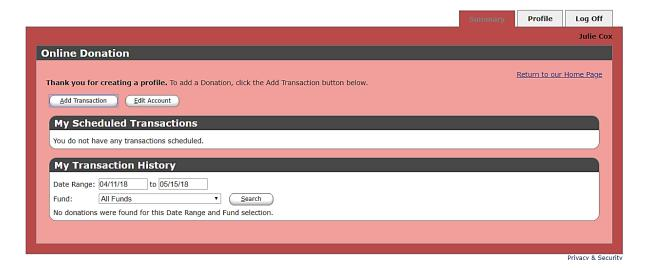
Privacy & Security

Step 3

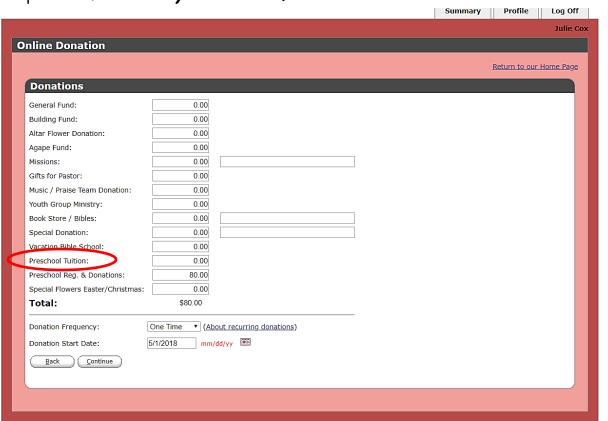
Online Donation	
	Return to our Home Pag
Profile	
First Name: (required)	Julie
Last Name: (required)	Cox
Address 1: (required)	4155 Pickle Road
Address 2:	
City: (required)	Oregon
State / Zip: (required)	OH 43616
Phone Number:	4196919407
Email Address: (required)	princeofpeaceoregonohio@gmail.com
Confirm Email Address: (required)	princeofpeaceoregonohio@gmail.com
Enter Password: (required)	Password requirements: - Must be at least eight characters - Must include at least one letter and one number - Cannot be identical to your first name, last name or email address
Re-Enter Password: (required	- Cannot be reused - Passwords are case sensitive - Your password can consist of the following characters: upper and lower case letters, numbers, and special characters other than * " or >
Create Profile	

Privacy & Security

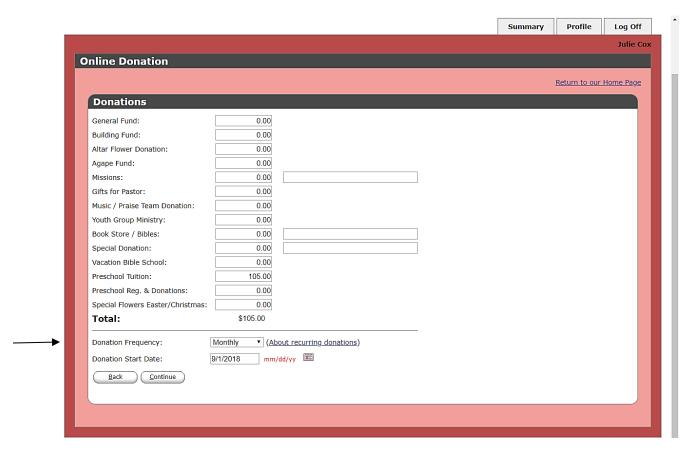
Step 4



Step 5 Make sure you select for Preschool



Step 6 Preschool Tuition Recurring



Pre-K - \$150/month

M.W.F. -\$120/month

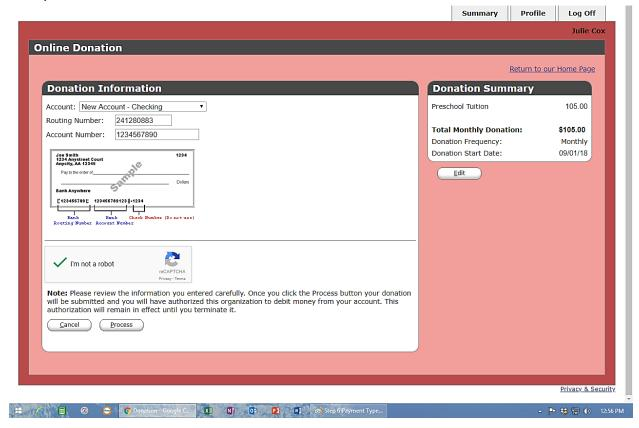
T-TH - \$110/month

You can select for monthly recurring donations, but do not forget to turn it off once tuition is fully paid.

Step 7 Select Payment Type



Step 8 Submit



AT THE END OF THE SCHOOL YEAR, IT IS YOUR RESPONSIBILITY TO TURN OFF YOUR VANCO, OTHERWISE IT WILL AUTOMATICALLY DEPOSIT OVER THE SUMMER! THANK YOU!